Windy Hill Poll Dorsets & Basalt Border Leicesters ΤΗ ΔΝΝ BASALT R



THURSDAY 21st SEP 65 Dorset Rams ~ 15 Border Leicester Rams

ON-PROPERTY SALE 126 Halls Rd, Browns Creek ~ Inspections from 10.00am

AUCTION 12.00PM



Chris & Fiona Roweth 0409 455 368

Campbell Roweth 0474 235 732



Lunch & refreshments available on the day Catalogue via AWN Website. Pre-sale inspections welcome

Lindsay Fryer 0428 104 132

Darren Connick 0439 663 732

Footrot Free • Brucellossis Accredited • Gudair Vaccinated StockScan & Performance Recorded

Welcome to Nullawonga

Welcome to Nullawonga, the home of Windy Hill Poll Dorsets and Basalt Border Leicesters — rock-solid rams that will blow your prime lambs in the right direction!

History

Windy Hill Poll Dorset Stud was registered in 2016 but the breeding of poll dorsets started in 1979 when Kevin Roweth founded the Errowan Poll Dorset Stud which existed until 1997. The flock was continued as an unregistered stud but still serviced clients and strived for better performing and higher yielding animals. As our client base grew and the results in the saleyards and abattoirs of the lambs sired by rams, we bred improved, we decided it was only logical to register our poll dorset flock which occurred in 2016. Windy Hill Poll Dorset Stud currently has 300 breeding ewes representing genetics from Ridgehaven, Gooramma, Armdale, Springwaters and Myrtle Vale Poll Dorset studs. The breeding objectives of Windy Hill Poll Dorset Stud are to breed poll dorset sheep that are robust with high growth rates, high yielding carcases and can perform in the extremes of our climatic conditions.

Basalt Border Leicesters was established in October of 2020 with the foundation genetics sourced from Johnos and Jackson Border Leicester studs. We currently are aiming to join 85 ewes ahead of our fourth breeding season with the genetic line up including ewes purchased from Tenalba, Retallack, Geraldine and Gleneith as well as those studs previously mention. We aim to breed a ram that is ideally suit for all environments and that can handle the extremes of weather conditions with ease by being structural correct, adequate fat cover and easy doing sheep with high growth rates all while staying true to type as a maternal breed. In this drop of Rams, Cooinda, Gleneith, Tenalba and Johnos sires were used.

Latest News

In the last two years both studs have invested in several high-quality sires. With both studs increasing their stud ewe numbers these rams will be used along with our seasoned rams. We believe the sires both flocks have purchased will breed the sheep, we believe that will perform for our clients all while strengthening our ewe base so we can continue to breed better performing and more consistent rams in the years to come.

Windy Hill's Recent Purchases

<u>Faraday Park 34/20</u> Purchased for \$3000 <u>Estjam 1/20</u> Purchased for \$4750 <u>Springwaters 63/20</u> Purchased for \$10,000 <u>Cranbrook 133/21</u> Purchased for \$3200 <u>Valley Vista 19/21</u> Purchased for the top price of \$10,000

Basalt's Recent Purchases

<u>Cooinda 111/20</u> Purchased for the equal top price of \$6200 <u>Cooinda 47/21</u> Purchased for \$2600 <u>Tenalba 38/21</u> Purchased for the equal top price of \$7000 <u>Tenalba 65/21</u> Also purchased for the equal top price of \$7000

We believe that this line up of rams is very consistent and fit within our breeding objectives with the first of the lambs available by the 2021 drop sires will be available in next year's sale.

2022 Drop Overview

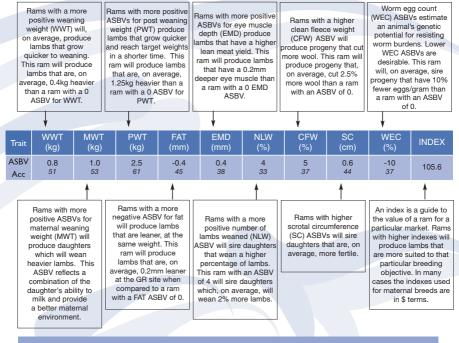
The rams in this year's draft have been grown out on mixed lucerne based pastures and have supplemented with barley since 26/7/23. All Rams had their 7 in 1 +B12 booster, drenched with Startec and were backlined with Avenge post shearing on the 28/7/23. The rams were scanned on 15/08/23 for their Eye Muscle area and the Poll Dorset scanning results are in the catalogue and the Border Leicester's will be available on sale day. An updated weight for each ram will also be available on sale day. Any rams purchased are guaranteed so if there are any issues with fertility in the first twelve months, please contact us so we can resolve the problem.

Thank you for your support and patronage.

The Roweth Family



Understanding LAMBPLAN Maternal ASBVs



• An ASBV of 0 is the average of the 1990 drop.

Note: A useful rule of thumb for converting ram ASBVs into lamb production differences is to simply halve the ASBV (as rams contribute half the genetics of the lamb).

 Accuracy - published as a percentage, is a reflection of the amount of effective information that is available to calculate the ASBV. All ASBVs are now published with accuracies. The higher the percentage, the closer the ASBV is to the true breeding value of the animal. Breeding values without accuracies are Flock Breeding Values (FBVs) and can only be compared within the flock.

For more information contact Sheep Genetics Ph: 02 6773 2948 Fax: 02 6773 2707 info@sheepgenetics.org.au www.sheepgenetics.org.au

Sheep Genetics is a joint program of Meat & Livestock Australia Limited ABN 39 081 678 364 and Australian Wool Innovation Limited ABN 12 095 165 558



Page 4

Windy Hill Poll Dorsets & Basalt Border Leicesters - 8th Annual Ram Sale 2023

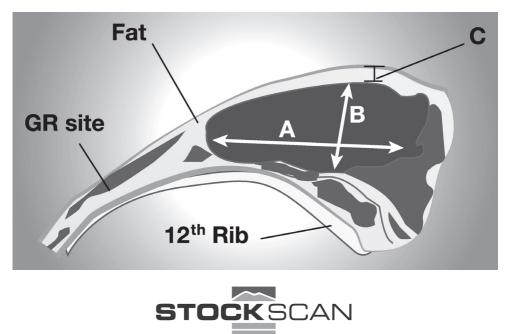
About StockScan

Scanning Measurements: (Ultrasonic rib muscle scanning in live sheep)

Scanning for performance traits in animals has become a significant on-farm measuring tool for over 10 years within the stud industry. Scanners assess sheep at around 8 to 12 months of age for weight, Eye Muscle Width (A), Eye Muscle Depth (B) and Fat measurement (C), which allows us to calculate the Eye Muscle Area (EMA). Eye Muscle Area (EMA) to weight (LW) ratio is also calculated.

Meat Index

The meat index formula is based on the Eye Muscle Width, Depth and Fat measurements. A higher weighting is given to width (A) because it is more heritable while eye muscle depth (B) is influenced by environment factors. Fat (C) is penalized slightly. The resulting number is then adjusted for the age of the sheep, so the index is what the sheep's index would have been at eight months of age. The index is a way that a group of young sheep with different live weights, eye muscle dimensions and fat depth can be compared from within a breeders own flock. The index is not a figure that should be used to compare with other breeders flocks.



 Page 5

 Windy Hill Poll Dorsets & Basalt Border Leicesters — 8th Annual Ram Sale 2023

Lot	Tag	Birth Type	DOB	Sire			
	Y30	TWIN	MARCH	RIDO	RIDGEHAVEN 170290		
1	Width	Depth	Fat	LW (kg)	EMA	Ratio	
	95	47	8	96KG	34.38	0.36	
\$			Comr	nents			
	TWIN TO	LOT 2					

Lot	Tag	Birth Type	DOB	Sire				
	Y31	TWIN	MARCH	RIDO	RIDGEHAVEN 170290			
2	Width	Depth	Fat	LW (kg)	EMA	Ratio		
	102	47	7	94KG	36.91	0.39		
\$			Comn	nents				
	TWIN TO LOT 1							

Lot	Tag	Birth Type	DOB		Sire		
	4	SINGLE	APRIL	GOO	GOORAMMA 190016		
3	Width	Depth	Fat	LW (kg)	EMA	Ratio	
	102	46	6	103KG	36.13	0.35	
\$			Comn	nents			

Lot	Tag	Birth Type	DOB		Sire			
	80	SINGLE	APRIL	GOO	GOORAMMA 190016			
4	Width	Depth	Fat	LW (kg)	EMA	Ratio		
_	105	47	7	105KG	38	0.36		
\$	Comments							

Lot	Tag	Birth Type	DOB		Sire		
	12	SINGLE	APRIL	TAT	TATTYKEEL 200247		
5	Width	Depth	Fat	LW (kg)	EMA	Ratio	
	97	44	6	92KG	32.86	0.36	
\$			Comr	nents			

Lot	Tag	Birth Type	DOB		Sire		
	11	SINGLE	APRIL	TAT	TATTYKEEL 200274		
6	Width	Depth	Fat	LW (kg)	EMA	Ratio	
	86	43	6	91KG	28.47	0.31	
\$			Comn	nents			

Lot	Tag	Birth Type	DOB		Sire			
	14	SINGLE	APRIL	E	ESTJAM 200001			
7	Width	Depth	Fat	LW (kg)	EMA	Ratio		
_	102	43	7	101KG	33.77	0.33		
\$			Comr	nents				

Lot	Tag	Birth Type	DOB		Sire			
	116	SINGLE	MAY	RIDO	RIDGEHAVEN 170290			
8	Width	Depth	Fat	LW (kg)	EMA	Ratio		
	99	46	7	100KG	35.07	0.35		
\$			Comn	nents				

Lot	Tag	Birth Type	DOB		Sire		
	35	SINGLE	APRIL	RIDO	RIDGEHAVEN 170290		
9	Width	Depth	Fat	LW (kg)	EMA	Ratio	
	101	44	8	97KG	34.22	0.35	
\$			Comr	nents			

Lot	Tag	Birth Type	DOB		Sire			
	178	SINGLE	MAY	FARA	FARADAY PARK 200034			
10	Width	Depth	Fat	LW (kg)	EMA	Ratio		
	92	44	6	94KG	31.17	0.33		
\$	Comments							

Lot	Tag	Birth Type	DOB		Sire			
	40	SINGLE	APRIL	RIDO	RIDGEHAVEN 170290			
11	Width	Depth	Fat	LW (kg)	EMA	Ratio		
	93	43	6	101KG	30.79	0.3		
\$			Comn	nents				

Lot	Tag	Birth Type	DOB		Sire			
	3	SINGLE	APRIL	SPRIN	SPRINGWATERS 200036			
12	Width	Depth	Fat	LW (kg)	EMA	Ratio		
	93	42	6	92KG	30.08	0.33		
\$			Comn	nents				

Lot	Tag	Birth Type	DOB		Sire			
	138	SINGLE	MAY	GOO	GOORAMMA 190016			
13	Width	Depth	Fat	LW (kg)	EMA	Ratio		
	100	46	7	94KG	35.42	0.38		
\$			Comr	nents				

Lot	Tag	Birth Type	DOB		Sire			
	92	TWIN	APRIL	RIDO	RIDGEHAVEN 170290			
14	Width	Depth	Fat	LW (kg)	EMA	Ratio		
	95	43	8	100KG	31.45	0.31		
\$			Comr	nents				

Lot	Tag	Birth Type	DOB		Sire		
	28	SINGLE	APRIL	RIDO	RIDGEHAVEN 170290		
15	Width	Depth	Fat	LW (kg)	EMA	Ratio	
	95	45	6	97KG	32.92	0.34	
\$			Comn	nents			

Lot	Tag	Birth Type	DOB		Sire			
	171	SINGLE	MAY	SPRIN	SPRINGWATERS 200036			
16	Width	Depth	Fat	LW (kg)	EMA	Ratio		
	96	46	6	105KG	34	0.32		
\$			Comn	nents				

Lot	Tag	Birth Type	DOB		Sire		
	13	SINGLE	APRIL	ES	ESTJAM 200001		
17	Width	Depth	Fat	LW (kg)	EMA	Ratio	
	92	44	7	88KG	31.17	0.35	
\$	Comments						

Lot	Tag	Birth Type	DOB		Sire		
	95	TWIN	APRIL	GO	GOORAMMA 190016		
18	Width	Depth	Fat	LW (kg)	EMA	Ratio	
	87	42	5	82KG	28.14	0.34	
\$			Comn	nents			

Lot	Tag	Birth Type	DOB		Sire		
	131	SINGLE	MAY	SPRIN	SPRINGWATERS 200036		
19	Width	Depth	Fat	LW (kg)	EMA	Ratio	
	91	42	6	90KG	29.43	0.33	
\$			Comn	nents			

Lot	Tag	Birth Type	DOB		Sire		
	137	SINGLE	MAY	SPRIN	SPRINGWATERS 200036		
20	Width	Depth	Fat	LW (kg)	EMA	Ratio	
	85	40	6	82KG	26.18	0.32	
\$			Comn	nents			

Lot	Tag	Birth Type	DOB		Sire		
	16	TWIN	APRIL	RIDO	RIDGEHAVEN 170290		
21	Width	Depth	Fat	LW (kg)	EMA	Ratio	
	90	43	6	90KG	29.8	0.33	
\$			Comn	nents			

Lot	Tag	Birth Type	DOB		Sire			
	198	SINGLE	AUGUST	GOO	GOORAMMA 190016			
22	Width	Depth	Fat	LW (kg)	EMA	Ratio		
	85	39	4	85KG	25.53	0.3		
\$			Comn	nents				

Lot	Tag	Birth Type	DOB		Sire			
	159	TWIN	MAY	GO	GOORAMMA 190016			
23	Width	Depth	Fat	LW (kg)	EMA	Ratio		
	97	44	7	98KG	32.86	0.34		
\$	Comments							

Lot	Tag	Birth Type	DOB		Sire		
	136	SINGLE	MAY	SPRIN	SPRINGWATERS 200036		
24	Width	Depth	Fat	LW (kg)	EMA	Ratio	
	92	44	7	88KG	31.17	0.35	
\$			Comn	nents			

Page 13 Windy Hill Poll Dorsets & Basalt Border Leicesters — 8th Annual Ram Sale 2023

Lot	Tag	Birth Type	DOB	Sire			
	260	TWIN	AUGUST	GOO	GOORAMMA 190016		
25	Width	Depth	Fat	LW (kg)	EMA	Ratio	
	86	40	5	79KG	26.49	0.34	
\$			Comn	nents			
	TWIN TO	LOT 48					

Lot	Tag	Birth Type	DOB	Sire			
	220	SINGLE	AUGUST	SPRIN	SPRINGWATERS 200036		
26	Width	Depth	Fat	LW (kg)	EMA	Ratio	
	84	38	5	88KG	24.58	0.28	
\$			Comn	nents			

Lot	Tag	Birth Type	DOB	Sire			
	247	SINGLE	AUGUST	SPRIN	SPRINGWATERS 200036		
27	Width	Depth	Fat	LW (kg)	EMA	Ratio	
	85	39	6	83KG	25.53	0.32	
\$		Comments					

Lot	Tag	Birth Type	DOB		Sire			
	168	SINGLE	MAY	FARA	FARADAY PARK 200034			
28	Width	Depth	Fat	LW (kg)	EMA	Ratio		
	92	43	8	87KG	30.46	0.35		
\$			Comr	nents				

Lot	Tag	Birth Type	DOB	Sire				
	113	SINGLE	MAY	RIDO	RIDGEHAVEN 170290			
29	Width	Depth	Fat	LW (kg)	EMA	Ratio		
	92	43	5	87KG	30.46	0.35		
\$	Comments							

Lot	Tag	Birth Type	DOB	Sire			
	174	SINGLE	MAY	SPRIN	SPRINGWATERS 200036		
30	Width	Depth	Fat	LW (kg)	EMA	Ratio	
	90	42	6	90KG	29.11	0.32	
\$			Comn	nents			

Lot	Tag	Birth Type	DOB		Sire			
	202	SINGLE	AUGUST	GOO	GOORAMMA 190016			
31	Width	Depth	Fat	LW (kg)	EMA	Ratio		
	88	42	5	93KG	28.46	0.31		
\$			Comr	nents				

Lot	Tag	Birth Type	DOB	Sire			
	175	SINGLE	MAY	SPRIN	SPRINGWATERS 200036		
32	Width	Depth	Fat	LW (kg)	ЕМА	Ratio	
	89	39	5	82KG	26.73	0.33	
\$	Comments						

Lot	Tag	Birth Type	DOB	Sire			
	130	TWIN	MAY	RIDO	RIDGEHAVEN 170290		
33	Width	Depth	Fat	LW (kg)	EMA	Ratio	
	89	42	6	88KG	28.78	0.33	
\$			Comn	nents			

Lot	Tag	Birth Type	DOB		Sire			
	214	SINGLE	AUGUST	GOO	GOORAMMA 190016			
34	Width	Depth	Fat	LW (kg)	EMA	Ratio		
	93	43	6	87KG	30.79	0.35		
\$			Comn	nents				

Lot	Tag	Birth Type	DOB		Sire		
	105	SINGLE	APRIL	E	ESTJAM 200001		
35	Width	Depth	Fat	LW (kg)	EMA	Ratio	
	95	45	6	93KG	32.92	0.35	
\$			Comn	nents			

Lot	Tag	Birth Type	DOB		Sire			
	22	TWIN	APRIL	RIDO	RIDGEHAVEN 170290			
36	Width	Depth	Fat	LW (kg)	EMA	Ratio		
	91	44	6	91KG	30.83	0.34		
\$			Comn	nents				

Lot	Tag	Birth Type	DOB		Sire			
	285	TWIN	AUGUST	SPRIN	SPRINGWATERS 200036			
37	Width	Depth	Fat	LW (kg)	EMA	Ratio		
	82	40	4	78KG	25.26	0.32		
\$	Comments							

Lot	Tag	Birth Type	DOB		Sire			
	292	TWIN	AUGUST	E	ESTJAM 200001			
38	Width	Depth	Fat	LW (kg)	EMA	Ratio		
	83	40	4	79KG	25.56	0.32		
\$			Comn	nents				

Lot	Tag	Birth Type	DOB		Sire			
	147	TWIN	MAY	SPRIN	SPRINGWATERS 200036			
39	Width	Depth	Fat	LW (kg)	EMA	Ratio		
	85	37	5	73KG	24.22	0.33		
\$			Comn	nents				

Lot	Tag	Birth Type	DOB		Sire			
	74	TWIN	APRIL	RIDO	RIDGEHAVEN 170290			
40	Width	Depth	Fat	LW (kg)	EMA	Ratio		
	83	39	6	74KG	24.92	0.34		
\$			Comn	nents				

Lot	Tag	Birth Type	DOB		Sire			
	256	TWIN	AUGUST	SPRIN	SPRINGWATERS 200036			
41	Width	Depth	Fat	LW (kg)	EMA	Ratio		
	85	40	6	78KG	26.18	0.34		
\$			Comn	nents				

Lot	Tag	Birth Type	DOB		Sire		
	122	TWIN	MAY	ES	ESTJAM 200001		
42	Width	Depth	Fat	LW (kg)	EMA	Ratio	
	88	42	6	82KG	28.46	0.35	
\$			Comn	nents			

Lot	Tag	Birth Type	DOB		Sire			
	60	TRIPLET	APRIL	RIDO	RIDGEHAVEN 170290			
43	Width	Depth	Fat	LW (kg)	EMA	Ratio		
	85	40	6	87KG	26.18	0.3		
\$			Comn	nents				

Lot	Tag	Birth Type	DOB		Sire			
	128	TWIN	MAY	RIDO	RIDGEHAVEN 170290			
44	Width	Depth	Fat	LW (kg)	EMA	Ratio		
	92	40	6	90KG	28.34	0.31		
\$		Comments						

Lot	Tag	Birth Type	DOB		Sire		
	218	SINGLE	AUGUST	SPRIN	SPRINGWATERS 200036		
45	Width	Depth	Fat	LW (kg)	EMA	Ratio	
	82	39	5	83KG	24.62	0.3	
\$			Comn	nents			

Lot	Tag	Birth Type	DOB		Sire			
	10	SINGLE	APRIL	SPRIN	SPRINGWATERS 200036			
46	Width	Depth	Fat	LW (kg)	EMA	Ratio		
	83	38	5	79KG	24.29	0.31		
\$			Comn	nents				

Lot	Tag	Birth Type	DOB	Sire			
	298	TWIN	AUGUST	SPRIN	SPRINGWATERS 200036		
47	Width	Depth	Fat	LW (kg)	ЕМА	Ratio	
	84	38	5	80KG	24.58	0.31	
\$			Comn	nents			

Lot	Tag	Birth Type	DOB		Sire		
	259	TWIN	AUGUST	GO	GOORAMMA 190016		
48	Width	Depth	Fat	LW (kg)	EMA	Ratio	
	79	37	4	74KG	22.51	0.3	
\$			Comn	nents			
	TWIN TO	LOT 25					

Page 21

Windy Hill Poll Dorsets & Basalt Border Leicesters – 8th Annual Ram Sale 2023

Lot	Tag	Birth Type	DOB		Sire		
	204	SINGLE	AUGUST	GOO	GOORAMMA 190016		
49	Width	Depth	Fat	LW (kg)	EMA	Ratio	
	89	41	7	88KG	28.1	0.32	
\$			Comn	nents			

Lot	Tag	Birth Type	DOB		Sire		
	31	SINGLE	APRIL	RIDO	RIDGEHAVEN 170290		
50	Width	Depth	Fat	LW (kg)	ЕМА	Ratio	
	97	44	6	92KG	32.86	0.36	
\$		Comments					

Lot	Tag	Birth Type	DOB		Sire			
	160	SINGLE	MAY	SPRIN	SPRINGWATERS 200036			
51	Width	Depth	Fat	LW (kg)	EMA	Ratio		
	80	37	5	76KG	22.79	0.3		
\$			Comn	nents				

Page 22

Windy Hill Poll Dorsets & Basalt Border Leicesters - 8th Annual Ram Sale 2023

Lot	Tag	Birth Type	DOB		Sire			
	224	TWIN	AUGUST	GOO	GOORAMMA 190016			
52	Width	Depth	Fat	LW (kg)	EMA	Ratio		
	83	38	4	81KG	24.29	0.3		
\$			Comn	nents				

Lot	Tag	Birth Type	DOB		Sire		
	23	SINGLE	APRIL	RIDO	RIDGEHAVEN 170290		
53	Width	Depth	Fat	LW (kg)	EMA	Ratio	
	83	39	4	82KG	24.92	0.3	
\$			Comr	nents			

Lot	Tag	Birth Type	DOB		Sire		
	20	TWIN	APRIL	E	ESTJAM 200001		
54	Width	Depth	Fat	LW (kg)	EMA	Ratio	
-	85	40	4	78KG	26.18	0.34	
\$			Comn	nents			

Windy Hill Poll Dorsets & Basalt Border Leicesters – 8th Annual Ram Sale 2023

Lot	Tag	Birth Type	DOB		Sire		
	250	SINGLE	AUGUST	SPRIN	SPRINGWATERS 200036		
55	Width	Depth	Fat	LW (kg)	EMA	Ratio	
	88	40	5	82KG	27.1	0.33	
\$			Comn	nents			

Lot	Tag	Birth Type	DOB		Sire		
	205	SINGLE	AUGUST	SPRIN	SPRINGWATERS 200036		
56	Width	Depth	Fat	LW (kg)	EMA	Ratio	
	90	42	6	90KG	29.11	0.32	
\$			Comn	nents			
Lot	Tag	Birth Type	DOB		Sire		
	Tag 242	Birth Type TWIN	DOB AUGUST	GOC	Sire DRAMMA 19	90016	
				GO(LW (kg)		90016 Ratio	
Lot 57	242	TWIN	AUGUST		DRAMMA 19		
	242 Width	TWIN Depth	AUGUST Fat	LW (kg) 77KG	DRAMMA 19	Ratio	
57	242 Width	TWIN Depth	AUGUST Fat 5	LW (kg) 77KG	DRAMMA 19	Ratio	
57	242 Width	TWIN Depth	AUGUST Fat 5	LW (kg) 77KG	DRAMMA 19	Ratio	

Lot	Tag	Birth Type	DOB	Sire			
	226	TWIN	AUGUST	SPRIN	SPRINGWATERS 200036		
58	Width	Depth	Fat	LW (kg)	EMA	Ratio	
	85	38	5	75KG	24.87	0.33	
\$			Comn	nents			

Lot	Tag	Birth Type	DOB	Sire			
	96	TWIN	APRIL	GOC	GOORAMMA 190016		
59	Width	Depth	Fat	LW (kg)	ЕМА	Ratio	
	87	40	6	82KG	26.8	0.33	
\$	Comments						
Lot	Tag	Birth Type	DOB		Sire		
Lot	T ag 154	Birth Type SINGLE	dob May	GOC	Sire DRAMMA 19	90016	
				GOC LW (kg)		90016 Ratio	
Lot 60	154	SINGLE	MAY		DRAMMA 19		
	154 Width	SINGLE	MAY Fat	LW (kg) 78KG	DRAMMA 19	Ratio	
60	154 Width	SINGLE	MAY Fat 5	LW (kg) 78KG	DRAMMA 19	Ratio	
60	154 Width	SINGLE	MAY Fat 5	LW (kg) 78KG	DRAMMA 19	Ratio	

V	VINDY	HILL P	OLL D	ORSE		S
Lot	Tag	Birth Type	DOB		Sire	
	290	SINGLE	AUGUST	SPRIN	GWATERS	200036
61	Width	Depth	Fat	LW (kg)	ЕМА	Ratio
<u> </u>	88	42	5	76KG	28.46	0.37
\$			Comn	nents		
Lot	Tag	Birth Type	DOB		Sire	
	312	SINGLE	AUGUST	GOC	DRAMMA 19	90016
62	Width	Depth	Fat	LW (kg)	ЕМА	Ratio
	83	37	5	70KG	23.65	0.34
\$			Comn	nents		
Lot	Tag	Birth Type	DOB		Sire	
	217	TWIN	AUGUST	GOC	DRAMMA 19	90016
63	Width	Depth	Fat	LW (kg)	ЕМА	Ratio
	83	36	4	71KG	23.01	0.32
\$			Comn	nents		
	TWIN TO	LOT 64				

Page 26

Windy Hill Poll Dorsets & Basalt Border Leicesters – 8th Annual Ram Sale 2023

WINDY HILL POLL DORSET RAMS								
Lot	Tag	Birth Type	DOB		Sire			
	216	TWIN	AUGUST	GOO	DRAMMA 19	90016		
64	Width	Depth	Fat	LW (kg)	EMA	Ratio		
	79	36	5	81KG	21.9	0.27		
\$			Comn	nents				
	TWIN TO LOT 63							

BASALT BORDER LEICESTER RAMS								
Lot	Tag	Birth Type	DOB		Sire			
_	167	TWIN	AUG	GL	GLENEITH 200147			
65	BWT	MWWT	wwт	PWWT	PEMD	PFAT		
	0.41	1.06	6.85	10.44	1.82	0.44		
\$			Comm					
		LOT 66. Top	5% for PEM	1D Top% 20	O for WWI,	PW1.		
Lot	Tag	Birth Type	DOB		Sire			
	166	TWIN	AUG	GL	ENEITH 200	0147		
66	BWT	мwwт	wwт	PWWT	PEMD	PFAT		
	0.42	1.07	7.55	11.55	1.53	0.2		
\$			Comm					
		LOT 65. Top	10% for W	WT, PWT a	nd PEMD.			
Lot	Tag	Birth Type	DOB		Sire			
	164	TWIN	AUG	СС	OINDA 190	085		
67	BWT	мwwт	wwт	PWWT	PEMD	PFAT		
	0.2	0.34	6.28	9.37	0.93	0.28		
\$			Comm					
	USED AS	A RAM LAM	в, i win tc	0 LOT 68				

BASALT BORDER LEICESTER RAMS							
Lot	Tag	Birth Type	DOB		Sire		
	165	TWIN	AUG	со	COOINDA 190085		
68	вwт	мwwт	wwт	PWWT	PEMD	PFAT	
	0.26	0.34	6.62	9.76	0.4	0.32	
\$			Comn	nents			
		LOT 67					
Lot	Tag	Birth Type	DOB		Sire		
	9	TRIPLET	JULY	СС	COOINDA 200111		
69	вwт	мwwт	wwт	PWWT	PEMD	PFAT	
	0.35	0.04	5.37	8.1	0.9	0.12	
\$			Comn	nents			
Lot	Tag	Birth Type	DOB		Sire		
	15	QUAD	JULY	JC	0HNOS 1903	336	
70	BWT	MWWT	wwт	PWWT	PEMD	PFAT	
	0.06	0.37	2.16	4	0.97	0.49	
\$			Comn	nents			

Page 29

Windy Hill Poll Dorsets & Basalt Border Leicesters — 8th Annual Ram Sale 2023

BASALT BORDER LEICESTER RAMS							
Lot	Tag	Birth Type	DOB	Sire			
_	46	TWIN	AUG	COOINDA 190085			
71	BWT	мwwт	wwт	PWWT	PEMD	PFAT	
	0.31	1.23	6	9.14	1.09	-0.04	
\$			Comm	nents			
Lot	Tag	Birth Type	DOB		Sire		
	5	QUAD	JULY	GL	GLENEITH 200147		
72	BWT	MWWT	wwт	PWWT	PEMD	PFAT	
	0.47	1.94	7.23	11.46	0.97	0	
\$			Comm				
	Top 10% f	or MWWT, P	WI. lop% 2	20 for WW			
Lot	Tag	Birth Type	DOB		Sire		
	50	TWIN	AUG	COOINDA 200111			
73	вwт	мwwт	wwт	PWWT	PEMD	PFAT	
	0.11	0.56	3.85	6.06	1.06	-0.14	
\$	Comments						

Page 30 Windy Hill Poll Dorsets & Basalt Border Leicesters – 8th Annual Ram Sale 2023

BASALT BORDER LEICESTER RAMS							
Lot	Tag	Birth Type	DOB		Sire		
	28	TWIN	JULY	JC	JOHNOS 190336		
74	BWT	мwwт	wwт	PWWT	PEMD	PFAT	
	0.13	0.04	3.7	6.05	-0.31	-0.79	
\$			Comn	nents			
Lot	Tag	Birth Type	DOB		Sire		
	35	SINGLE	JULY	СС	COOINDA 200111		
75	BWT	мwwт	wwт	PWWT	PEMD	PFAT	
	0.07	0.32	3.65	5.47	0.84	-0.16	
\$			Comn	nents			
Lot	Tag	Birth Type	DOB		Sire		
	8	TRIPLET	JULY	СС	DOINDA 20	0111	
76	18.1	MWWT	wwт	PWWT	PEMD	PFAT	
	0.18	0.67	4.28	6.81	0.78	-0.37	
\$			Comn	nents			


Page 31 Windy Hill Poll Dorsets & Basalt Border Leicesters — 8th Annual Ram Sale 2023

BASALT BORDER LEICESTER RAMS							
Lot	Tag	Birth Type	DOB		Sire		
	11	TRIPLET	JULY	JC	JOHNOS 190336		
77	вwт	мwwт	wwт	PWWT	PEMD	PFAT	
	0.38	0.01	5.72	8.34	-0.19	-0.47	
\$			Comn	nents			
Lot	Tag	Birth Type	DOB		Sire		
	37	TRIPLET	JULY	СС	DOINDA 20	0111	
78	вwт	мwwт	wwт	PWWT	PEMD	PFAT	
	0.13	0.97	3.56	5.62	1.14	0.22	
\$			Comn	nents			
	Top 20% 1	for PEMD.					
Lot	Tag	Birth Type	DOB		Sire		
	31	TRIPLET	JULY	JC	DHNOS 1903	336	
79	BWT	мwwт	wwт	PWWT	PEMD	PFAT	
	0.32	-0.16	4.82	7.44	0.32	-0.21	
\$			Comn	nents			

BASALT BORDER LEICESTER RAMS								
Lot	Tag	Birth Type	DOB		Sire			
	30	TRIPLET	JULY	CC	COOINDA 200111			
80	вwт	мwwт	wwт	PWWT	PEMD	PFAT		
	0.2	0.01	4.52	6.62	0.7	-0.34		
\$			Comn	nents				
Lot	Tag	Birth Type	DOB		Sire			
	60	TWIN	SEPT	СС	DOINDA 20	0111		
81	вwт	MWWT	wwт	PWWT	PEMD	PFAT		
	0.18	-0.45	3.44	5.35	1.1	0.21		
\$			Comn	nents				
		EWE LAMBS						
Lot	Tag	Birth Type	DOB		Sire			
	61	TWIN	SEPT	TE	NALBA 200	0174		
82	вwт	MWWT	wwт	PWWT	PEMD	PFAT		
	0.22	0.52	5.55	8.52	0.83	-0.11		
\$			Comn	nents				
	OUT OF EWE LAMBS							

Page 33

Windy Hill Poll Dorsets & Basalt Border Leicesters — 8th Annual Ram Sale 2023



Hill & Crofts, Blayney

- Farm Supplies and Rural Property sales
- Providing on farm service and advice for pastures and cropping.
- Soil testing and recommendations.
- Fertilizer supplies bag and bulk
- Ag chem and crop protection.
- Animal health programs specific to your business.
- All fencing materials electric and standard.
- Full range of produce and supplements.
- Bulk hay and grain sales
- And much more.

Wishing the Roweth family a successful eighth auction sale!



98 Adelaide Street, Blayney Telephone - (02) 6368 2121

your Local Bloke





Phil and Kellie Kingham

'Talara'

629 Garland Rd

Lyndhurst 2797

Ph 0428675178 or 0263675123

philankell@bigpond.com

28ft with a 20ft Pig Trailer

Specialising In


- ✓ Carcoar CTLX
- ✓ Forbes CWLE
- ✓ Cowra Saleyards
- ✓ Direct to Abattoirs
 - ✓ Auctions Plus
 - ✓ Store Sales
- ✓ Farm to Farm Transfers

Giving you and your livestock the service you deserve.

Windy Hill Poll Dorsets & Basalt Border Leicesters - 8th Annual Ram Sale 2023

Page 35

Blowing your prime lambs in the right direction!





Chris & Fiona Roweth 0409 455 368 Campbell Roweth **0474 235 732**

